HORMANN Innovative Door Systems

Residential Pan Door Products

Steel Doors

Superior Quality • Unmatched Value

Pro Tech 2500 COLOR OPTIONS Formerly marketed as Gemini 2500 VALUE Door: Ltd Lifetime To Hardware: 2 yr 📝 Springs: 3 yr • R-7.4 with Insulation • 12 Colors • Steel (25 ga.) • 5 Panel Designs • 2" Sections • 26 Window Designs 6 Teratone 1 White S 0 2 Brown 7 Black Т Р **Thermal Rating** 3 Almond ⁸ Hunter Green A N D A R D 4 Sandstone 9 Golden Oak Customizations 10 Medium Oak 5 Desert Tan 0 11 Walnut Low Maintenance N А 12 Rosewood Luxury Level All colors shown as accurately as printing technology allows PANEL DESIGN OPTIONS 1 Traditional 4 Cottage ² Ranch 5 Shaker ³ Country *Medley designs available



Residential Sandwich Door Products

Steel Doors

Sophisticated Engineering Many Options

Therma Tech 3400

Residential Sandwich Door



COLOR OPTIONS





All colors shown as accurately as printing technology allows.

PANEL DESIGN OPTIONS



*Microgroove comes standard with stucco embossment and is available in white, brown, and sandstone colors.

**Medley designs available



Residential Polyurethane Products

Clima Tech 4400 - 1 1/2" Door

Unrivaled Insulation Robust Construction

Increased thermal


efficiency is

achieved by our

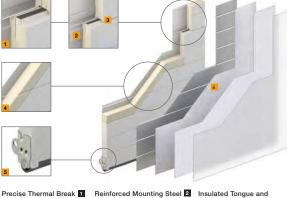
thermal break

conduction- resistant

Clima Tech 4400



1 Traditional	2 Ranch	3 Country	4 Cottage	5 Flush	 Microgroove (stucco embossment)
	2	3	4	5	6
			_		* Microgroove available exclusively in white



Reinforced Mounting Steel 2

Triple-reinforced steel fold extends across the entire section for robust hardware mounting. An internal steel laver creates additional stability.

Insulated Tongue and Groove Section Joints Our joints are sealed with insulating foam and joint tape to reduce air flow heat

loss

Proprietary Urethane Blend

Perfected over generations, our precisely engineered polyurethane outperforms its competitors in strength, energy efficiency, and density

every time. Proprietary Safety Brackets 5

Our reinforced safety bottom brackets and red safety screws create a double layer of built-in safety for the user


3 25 Gauge Steel 6 Our top-of-the-line 25

gauge steel is treated with 4 lavers of strength and weather resistance.



CHOOSE YOUR BEST MATCH. Panels are available in five standard colors* as well as our Galaxy Paint System which offers custom color matching to any color you can dream of under the stars.

Color application method will be at the discretion of the manufacturer, while white will always be produced standard from coll



Residential Carriage Style Products

Steel and Aluminum Doors

Timeless Aesthetics Modern Manufacturing

Therma Style 5500 Residential Steel Carriage House Door





PANEL DESIGN OPTIONS



Infinity Classic 7800 Premium Residential Aluminum Carriage House Door

VALUE Door: Ltd Lifetime Hardware: 7 yr 📝 Springs: 3 yr • Luxurious Look of Real Wood • R-5.6 • 70+ Designs Available Aluminum • 2" Sections • Extremely Durable & Easy to Maintain Thermal Rating Customizations Low Maintenance Luxury Level



Hörmann's Infinity Classic 7800 is a tried and true luxurious aluminum door that is sure to make a statement. Featuring commercial-grade extruded aluminum construction, this product is the very best when it comes to durability. The virtualy mainetnance-free design offers you ease of owernship for years to come.

Residential Pinch Resistant Products

Steel and Aluminum Doors

Precision Er	Safety		
Pro Safe 2100 Formerly marketed as Gemini 2100 VALUE	Therma Safe 3200 Formerly marketed as Orion 3200 GOOD	Style Safe 5200 Residential Steel Carriage House Door BETTER	Classic Safe 7200 Residential Aluminum Full View Door BEST
R-7.4 with Insulation Steel (25 ga.) 2" Sections Sect	R-9.0 Thermal Rating Steel (25 ga.) 2° Sections Secti	R-6.9 Standard White Color Steel (25 ga.) 2" Sections Galaxy Paint System Available	Anodized Aluminum Audized Aluminum Excellent Strength 1.75" Sections Galaxy Paint System
Thermal Rating Customizations Low Maintenance Luxury Level	Thermal Rating Customizations Low Maintenance Luxury Level	Thermal Rating Customizations Low Maintenance Luxury Level	Thermal Rating Customizations Low Maintenance Luxury Level

Residential Wood Products

Springs: 3 yr

• Various Wood Types Available

• 60+ Designs Available

Many Glass Options

Handcrafted Luxury Wood Doors

Hardware: 5 yr

Handcrafted Elegance • Exceptional Value

Heritage 8300 Sophisticated Wood Door

BEST

• R-6.2 • Natural Wood

Door: 1 yr

• 2.875" Sections

Thermal Rating

Customizations

Low Maintenance

Luxury Level

Heritage 8200 Elegant Wood Door

BETTER	
Door: 1 yr	To Hardware: 5 yr Springs: 3 yr
• R-6.18	 Elegant Wood Designs
 Natural Wood 	• 70+ Designs Available
2.25" Sections	 Many Glass Options
Thermal Rating	
Customizations	
Low Maintenance	
Luxury Level	

Heritage 8100
Excellent Value Wood Builder Door

VALUE	
Door: 1 yr	Hardware: 5 yr Springs: 3 yr
 R-6.18 Natural Wood 2.25" Sections 	Value Wood Door OptionStandard UnfinishedMany Glass Options
Thermal Rating	
Customizations	
Low Maintenance	
Luxury Level	



Commercial Sectional Products

Pan, Sandwich, and Polyurethane Doors

We Offer a Solution for Any Application

Our state-of-the-art production facilities allow us to produce the highest quality commercial sectional doors. Our products meet the demands of all types of industries, and come with a wide array of customizations and options. In addition to our prior core product lines, we are also now thrilled to offer industry-leading **polyurethane** insulated products made in the heart of the USA.



Commercial Tongue and Groove Products



255P / 254P

- 2" Sections
- Tongue & Groove Section Joints
- 25 or 24 Gauge Steel
- Optional Insulation



- 340S
- 1 1/2" Sections
- Tongue & Groove Section Joints
- 25 Gauge Steel
- Polystyrene Insulation
- R-Value: 7.4



440U



- Tongue & Groove Section Joints
- 25 Gauge Steel
- Full-View Sections Available
- R-Value: 15.7

Polystyrene Insulation



450U

- 2" Polyurethane Insulated Sections
- Tongue & Groove Section Joints
- 25 Gauge Steel
- Full-View Sections Available
- R-Value: 18.4

Commercial Pinch Resistant Products

325S / 324S

• 2" Sections

• R-Value: 8.9

225P / 224P

- Commercial Pan Door
- 2" Sections
- Optional Insulation

- 425U
 - 1-3/4" Sections
 - Polyurethane Insulation
 - R-Value: 16.1

720A

- 1-3/4" Sections
- Glazed Aluminum Sections
- Galaxy Paint System







HÖRMANN NORTH AMERICA



Sparta, TN - North American Headquarters / Sectional Doors

FIVE PRODUCTION PLANTS, ONE FAMILY



Puyallup, WA - Sectional Doors



Barrie, ON (CAN) - High Performance Doors

Eastern and Central US Toll Free: +1 877 654 6762 Email: info1@hormann.us

AVAILABLE FROM:



Montgomery, IL - Sectional Doors



Western US Toll Free: +1 800 522 2264 Email: info@northwestdoor.com

As one of the world's leading manufacturers of doors we're committed to providing the best quality, value, and selection.

Whether residential, commercial or industrial, we have the door you're looking for. Each Hörmann product gives you the perfect array of benefits and options to satisfy your customers.

Canada Toll Free: +1 833 743 2443 Email: info@nwdca.ca







International Door Association